VPX339

Multi-Channel, Multi-Protocol Avionics, MIL-STD-1553/ARINC429/RINC717,



Key Features

- Comprehensive multi-protocol support
- Support for MIL-STD-1553A/B, MIL-STD-1760
- Support for ARINC 429, ARINC 575, ARINC 717, ARINC 825
- IRIG-B and IRIG-106 Chapter 10 MIL-STD-1553 MT
- Full line rate on all channels simultaneously
- Up to 8 programmable RS-232/422/485 channels
- Up to 10 Avionics/Digital discrete I/O
- 48-bit/100 ns Time Stamp
- Option for I/O to the P2 or the Front
- Health Management through dedicated Processor

Benefits

- Advanced MIL-STD-1553 technology from DDC coupled to VadaTech OpenVPX expertise
- DMA engine reduces CPU load

OpenVP

- Flexible implementation of numerous avionic standard protocols
- Full system supply from industry leader
- AS9100 and ISO9001 certified company



VPX339

The VPX339 is based on the Data Device Corporation (DDC), BU-67118 multichannel, multi-protocol avionics product. It utilizes the world's most advanced MIL-STD-1553 technology. The module is low power, high MTBF, and high performance. Option to route the I/O to the front or the P2 connector.

The module can output MIL-STD-1553A/B, IRIG106, ARINC 429, CAN bus/ARINC 825 channels, discrete I/O, ARINC-717, etc.

The module has an onboard DMA engine for low CPU utilization. IRIG-106 Chapter 10, Tx inhibit, and ARINC 717 which are ideal for flight data recorders.

The module is ideal for applications such as mission-computers, displays and LRUs, digital data recorders, radar systems/situational awareness, commercial aerospace, flyable avionics/UAVs, data loading and data monitors.

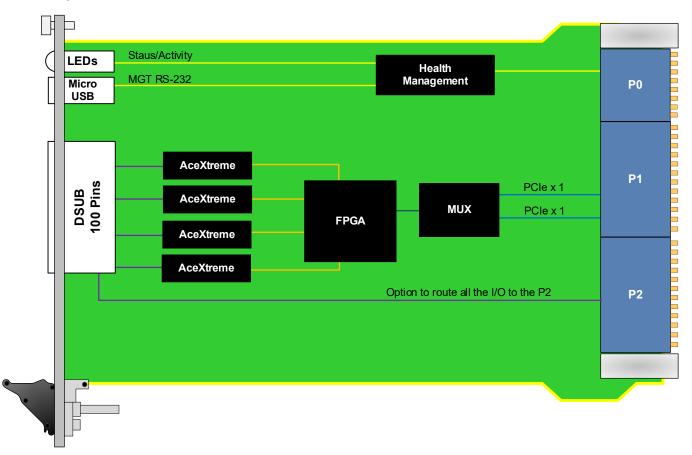
Features of VPX339 are:

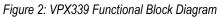
- Up to 4 Dual Redundant Mil-STD-1553 channels
- Supports MIL-STD-1553A/B and MIL-STD-1760
- BC disable for RT only applications
- Tx Inhibit for MT only applications
- IRIG-106 Chapter 10 MIL-STD-1553 MT
- Up to 20 Programmable Tx/Rx ARINC 429 channels
- Support ARINC 575 & many other ARINC protocols
- Full line rate on all channels simultaneously
- Tx inhibit for ARINC 429 Rx only applications
- Programmable ARINC 429 speed
- Up to 2 Programmable Tx/Rx ARINC 717 channels
- Up to 2 CAN bus 2.0/ARINC 825 channels
- Up to 8 programmable RS-232/422/485 channels
- Asynchronous communications on all channels
- Synchronous communication on up to 2 channels
- Up to 10 Avionics/Digital discrete I/O
- 48-bit/100 ns Time Stamp
- IRIG-B Input



Figure 1: VPX339

Block Diagram





Front Panel




Figure 3: VPX339 Front Panel

Pinout Block Diagram

			-				
	1				1	PCle x 1	
	2	N/C		P1	2		
	3				3	N/C	
	4				4		
	5	N/C			5	PCle x 1	
	6				6		
	7				7	N/C	
	8				8		
	9				9		
	10	N/C			10	N/C	
_	11	1c			11	N/C	
P2	12				12		
	13				13	N/C	
	14	z			14		
	15	N/C			15	N/C	
	16				16		
	Row G	N/C			Row G	Management	

Figure 4: VPX339 Pinout Block Diagram, Option B=0

Specifications

Architecture					
Physical	Dimensions	3U, 1" pitch			
Туре	Multiprotocol Avionics	MIL-STD-1553, ARINC 429, ARINC 717, Discrete and CAN bus			
	Multi-Channel	4x 1553, 20x 429, 2x 717, 8x serial, 2x CAN, 10x discrete (not all combinations are valid)			
		OpenVPX Health Management			
Standards					
VPX	Туре	VITA 46.x			
VPX	Туре	VITA 65 OpenVPX			
Module Management	IPMI	IPMI v2.0			
PCIe	Lanes	2x1			
Configuration					
Power	VPX339	8W			
Front Panel	Interface Connectors	100 pin Micro DSUB			
	Micro USB	RS-232 from Health Management			
VPX Interfaces Slot Profiles See Ordering Options		See Ordering Options			
LEDs User defined by Health Management		User defined by Health Management			
Software Support	Operating System	Linux and Windows			
Other					
MTBF	MIL Hand book 217-F@ TBD hrs				
Certifications	Designed to meet FCC, CE and UL certifications, where applicable				
Standards	VadaTech is certified to both the ISO9001:2015 and AS9100D standards				
Warranty	Two (2) years, see VadaTech Terms and Conditions				

INTEGRATION SERVICES AND APPLICATION-READY PLATFORMS

VadaTech has a full ecosystem of OpenVPX, ATCA and MTCA products including chassis platforms, shelf managers, AMC modules, Switch and Payload Boards, Rear Transition Modules (RTMs), Power Modules, and more. The company also offers integration services as well as preconfigured Application-Ready Platforms. Please contact VadaTech Sales for more information.

Ordering Options

VPX339 - ABC-000-GHJ

A = I/O Options	G = Applicable Slot Profiles and Pitch
0 = See Table 1 1 = See Table 1 2 = See Table 1 3 = See Table 1 4 = See Table 1 5 = See Table 1	0 = 5 HP IEEE1101.1 1 = 5 HP VITA48
B = I/O Routing	H = Environmental
0 = Front 1 = P1	See Environmental Specification
C = VPX Connector Type	J = Conformal Coating
0 = Standard 50u Gold Rugged 1 = KVPX Connectors	0 = No coating 1 = Humiseal 1A33 polyurethane 2 = Humiseal 1B31 acrylic

I/O Options

6

Table 1: I/O Description for Option A:

Option A	Number of channels						IRIG-B
Option A	1553 (RT Boot)	429	717	Serial (sync)	CAN bus	Discrete	Input
0	0	10	2	4 (1)	2	10	1
1	0	20	2	2	2	6	1
2	2 (1)	0	0	8 (2)	1	6	1
3	4 (1)	0	0	8 (2)	1	6	1
4	2 (1)	10	2	4 (1)	1	6	1
5	4 (1)	18	2	0	0	6	1

Environmental Specification

	Air Cooled		Conduction Cooled			
Option H	H = 0	H = 1	H = 2	H = 3	H = 4	
Operating Temperature	AC1* (0°C to +55°C)	AC3* (-40°C to +70°C)	CC1* (0°C to +55°C)	CC3* (-40°C to +70°C)	CC4* (-40°C to +85°C)	
Storage Temperature	C1* (-40°C to +85°C)	C3* (-50°C to +100°C)	C1* (-40°C to +85°C)	C3* (-50°C to +100°C)	C3* (-50°C to +100°C)	
Operating Vibration	V2* (0.04 g2/Hz max)	V2* (0.04 g2/Hz max)	V3* (0.1 g2/Hz max)	V3* (0.1 g2/Hz max)	V3 (0.1 g2/Hz max)	
Storage Vibration	OS1* (20g)	OS1* (20g)	OS2* (40g)	OS2* (40g)	OS2* (40g)	
Humidity	95% non-condensing	95% non-condensing	95% non-condensing	95% non-condensing	95% non-condensing	

Notes: *Nomenclature per ANSI/VITA 47. Contact local sales office for conduction cooled (H = 2, 3, 4)

Contact

VadaTech Corporate Office

198 N. Gibson Road, Henderson, NV 89014 Phone: +1 702 896-3337 | Fax: +1 702 896-0332

Asia Pacific Sales Office

7 Floor, No. 2, Wenhu Street, Neihu District, Taipei 114, Taiwan Phone: +886-2-2627-7655 | Fax: +886-2-2627-7792

VadaTech European Sales Office

VadaTech House, Bulls Copse Road, Southampton, SO40 9LR Phone: +44 2380 016403

info@vadatech.com | www.vadatech.com

Choose VadaTech

We are technology leaders

- · First-to-market silicon
- · Constant innovation
- Open systems expertise

We commit to our customers

- Partnerships power innovation
- · Collaborative approach
- Mutual success

We deliver complexity

- · Complete signal chain
- System management
- · Configurable solutions

We manufacture in-house

- Agile production
- · Accelerated deployment
- AS9100 accredited



Trademarks and Disclaimer

The VadaTech logo is a registered trademark of VadaTech, Inc. Other registered trademarks are the property of their respective owners. AdvancedTCA[™] and the AdvancedMC[™] logo are trademarks of the PCI Industrial Computers Manufacturers Group. All rights reserved. Specification subject to change without notice.

> © 2019 VadaTech Incorporated. All rights reserved. DOC NO. 4FM737-12 REV 01 | VERSION 1.6 – AUG/2020

